PACIFIC GAS AND ELECTRIC COMPANY

245 MARKET STREET • SAN FRANCISCO, CALIFORNIA 94106 • (415) 781-4211 • TWX 910-372-6587

June 3, 1980

Local Union No. 1245
International Brotherhood of
Electrical Workers, AFL-CIO
P. O. Box 4790
Walnut Creek, California 94596

Attention: Mr. Dean Cofer, Business Manager

Gentlemen:

This letter will confirm the understanding arrived at during the meeting to review the revised Electricians' Qualifying Examination.

The understanding is as follows:

Agreement was reached on the attached list of 100 questions. It was agreed that Tests A and B would be drawn from this list and that questions not used could be substituted, at Company discretion to replace questions in either Test A or B. It was also agreed that the math values in the problems could be changed, from time to time, provided the basic concept of the problems is not changed.

If you are in accord with the foregoing and its attachment and agree thereto, please so indicate in the space provided below and return one executed copy of this letter to Company.

Yours very truly,

By Manager of Industrial Relations B.

The Union is in accord with the foregoing and its attachment and it agrees thereto as of the date hereof.

LOCAL UNION NO. 1245, INTERNATIONAL BROTHERHOOD OF ELECTRICAL WORKERS, AFL-CIO

June 18 , 1980 By Lean Color Business Manager

This list contains 100 questions from which Test A and Test B for the Electrician's Qualifying Exam have been drawn.

- 1. Ohm's Law implies that:
 - a. P = E/R
 - $b \cdot P = IR$
 - c. E = PI
 - d. $P = I^2R$
- 2. If the voltage is doubled and the resistance remains the same, the amperage is:
 - a. The same
 - b. 2 times as great
 - c. I times as great
 - d. 4 times as great
- 3. If the voltage is doubled and the resistance remains the same, the power is:
 - a. The same
 - b. 2 times as great
 - c. ½ as great
 - d. 4 times as great
- 4. A 1 mh coil has a resistance of 100 ohms. At what frequency does $X_{\rm L}=R$?
- 5. A capacitor in a R-C circuit across 100 volts charges to 63.2 volts in 5 seconds. The resistor is 1 Megohm. What is the value of the capacitor?
- 6. If a current transformer has a ratio of 600/5 and a primary current of 480 amperes, the secondary current in the relay will be:

- 7. When making a primary ratio on a set of Wye connected current transformers connected to 3 phase relays and a ground relay, if the primary ratio leads are connected to A & B phases properly, secondary current will be read in:
 - a. AØ relay only
 - b. A and CØ relays
 - c. BØ and ground relays
 - d. AØ and ground relays
 - e. None of the above
- 8. Taps on overcurrent relays are used to set the:
 - a. Minimum to operate the disc to creep
 - b. Adjustment to the curve
 - c. Instantaneous setting
 - d. Lever
- 9. Which of the following statements are true concerning PGandE wire designations:
 - a. Wire number 3 should be a current circuit wire
 - b. Wire number 1 should be a trip wire
 - c. Wire number 5, 7 and 9 should be current wires
 - d. Wire number 2 should be a close wire
- 10. Which one of the following conditions is correct for automatic operation of PCB to test the line?
 - a. Hot bus and hot line, closed PCB; F.C.O. closed & Dev. 43 on auto.
 - b. Dead line and hot bus closed PCB; F.C.O. closed & Dev. 43 on auto
 - . Hot line and dead bus open PCB; F.C.O. closed & Dev. 43 on auto
 - d. Hot bus and dead line open PCB; F.C.O. closed & Dev. 43 on auto
- 11. Eddy current losses in a transformer are reduced by:
 - a. Better insulation
 - b. Using larger wire
 - c. Using a laminated core
 - d. Using better iron alloys in the core
- 12. If the secondary of a station service bank is connected 4-wire Delta, the lighting circuit must be taken from:
 - a. Hot leg to hot leg
 - b. Power leg to hot leg
 - c. Power leg (stinger) to neutral
 - d. The secondary voltage is greater than the primary voltage
- 13. The terms additive and subtractive of a transformer refer to:
 - a. Location of X₁ Bushing
 - b. The primary voltage is greater than the secondary voltage
 - c. There are more primary turns than secondary turns
 - d. The secondary voltage is greater than the primary voltage

14. A single phase transformer nameplate reads as follows:

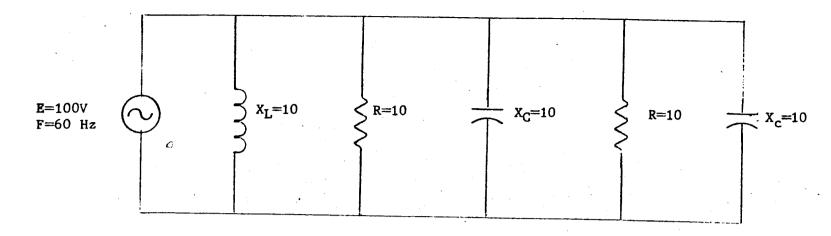
12,000/20,800 volts GRD-Y Impedance 3%

120/240 kva - 25

It is connected to a 3 wire 12 kv system. How will the high tension terminals be connected?

- a. Phase to phase
- b. A phase to B phase only
- c. Phase to neutral
- d. C phase only
- 15. In a Wye-Delta transformer bank the primary line current is:
 - a. 1.73 times the primary coil voltage
 - b. Equal to the secondary line current
 - c. 1.73 times the secondary coil current
 - d. Equal to the primary coil current
- 16. Which of the following formulas is correct for a three-phase Delta connected transformer bank?
 - a. 3 phase $W = E_{coil} \times I_{coil} \times Power Factor$
 - b. 3 phase VA = E_{line} x I_{line}
 - c. 3 phase VA = 1.73 x E_{coil} x I_{coil} x Power Factor
 - d. 3 phase W = 1.73 E_{line} x I_{line} x Power Factor
- 17. The red close light on a PCB also indicates;
 - a. The PCB is energized at primary voltage
 - b. The PCB is at lock-out
 - c. The integrity of the trip coil
 - d. None of the above
- 18. A load-tap changer is primarily used to:
 - a. Change current under no load
 - b. Change voltage while carrying load
 - c. Change voltage under no load
 - d. Change the customer's load
- 19. No load-tap changers are used to:
 - a. Change taps under light load conditions
 - b. Select the desired HT bushing
 - c. Change the ratio of primary turns to secondary turns with the transformer de-energized
 - d. All of the above

` , •		
' •		
	20.	A three phase Delta, 480 volt transformer is installed to serve a three phase lighting load. The rating of the transformer is 45 KVA. At full load calculate:
		The primary line current
		$oldsymbol{c}$
		The secondary line current
	21.	On a 230 KV transmission line the meters read 200 MW and 40 M Vars. What is the line current?
	22.	On a right triangle, the base is one half the hypotenuse. The altitude is
		10. Find the base.
	23.	, and the second by
		using an AC voltage source and a
		a. Ammeter b. Megger
		c. Voltmeter
		d. None of the above
	24.	Device 80 is:
		a. Recloser
		b. Overcurrent relay
		c. Alarm relay
		d. None of the above



- 25. How much power does the above circuit use?
- 26. While paralleling two PCBs on the auxiliary bus, you must:
 - a. Cut out the ground relay on one
 - b. Cut out the reclosing relay on both
 - c. Cut out the ground and reclosing relay on both
 - d. Cut out the phase relay on one
- 27. A switch designated as SW 55 is normally a:
 - a. Bypass switch
 - b. Bus disconnect switch
 - c. Line disconnect switch
 - d. PCB
- 28. When testing an auxiliary bus with a PCB, the _____ must be cut out.
 - a. Ground relay
 - b. Phase supply
 - c. DC supply
 - d. Reclosing relay
- 29. When bypassing regulators, it is proper to:
 - a. Place the tap changer to an output voltage at its base voltage
 - b. Close the bypass switch at its present tap
 - c. Set the band width of 2 volts
 - d. Run the regulator to the neutral position, cut out the motor circuit and tag caution

When closing a recloser in the field with the bypass switch closed: 30. a. Cut out the phase trip of the line recloser b. Cut out the ground trip of the line recloser Cut out the reclosing and the ground trip switches of the line recloser Cut out the reclosing switch of the line recloser 31. The total voltage in an AC series circuit is: Total voltage times the total current A point of excess and a point of deficiency The vector sum of all of the voltage drops d. A movement of electrons 32. A Varmeter is used to indicate the of a circuit. a. Reactive voltamps Apparent power b. Voltamps c. d. Power factor 33. If three diodes in a full wave bridge rectifier open up: There will be no output a. There will be 3/4 of the full wave output There will be full output There will be 1/2 of the full wave output 34. When an open circuit occurs, the resistance of the circuit approaches: Infinity a. 50% of its closed circuit value b. c. 50% of its open circuit value 35. A fuse is a device that: Melts when current over its rating is passed through it Opens the circuit on overload c. Is installed in series with the line d. All of the above The property of a circuit that will cause the current to lag the voltage is called: Inductance a. Impedance b. Capacitance c. d. Resistance 37. When battery cells are connected in parallel: The output voltage is the sum of all the paralleled batteries The output voltage is the difference of all the paralleled batteries b.

Their rated voltages must be the same

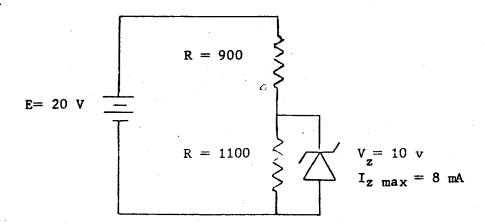
None of the above

c.

38.	Α	lternating current is defined as a current that is:
	a b c	Changing only in voltage
	đ.	and periodically changing in magnifude and periodically changing in all the
39.	Ar	electric current flowing through a coil provides:
	a.	A diaphonous current field
	b.	
	c.	Turboencabulation
	đ.	A permanent magnetic field
40.		
40.	A	watt meter is used to indicate the of a circuit
	a.	True power
	b.	
	c.	
	đ.	Apparent power
41.	Vo	Itmeters are connected in with the circuit to be read.
	a.	Tandem
	b.	Parallel
	c.	Series
	đ.	Series and parallel
42.	A	phase sequence indicator:
	a.	Determines A, B, and C phases
	b.	Always reads clockwise rotation
	c.	Reads clockwise or counterclockwise depending upon the
	d.	Determines the hot and power legs
43.	Whe	n placing portable grounds on de-energized equipment:
	a.	First check equipment dead with a high voltage detector or by ferral
	b.	Portable ground shall be first connected to a ground bus before being brought into contact with any desengated and the state of the sta
	c.	T TO ST ONE MEMBER OF THE CYCLE
	đ.	All of the above

.

44. Calculate the zener current

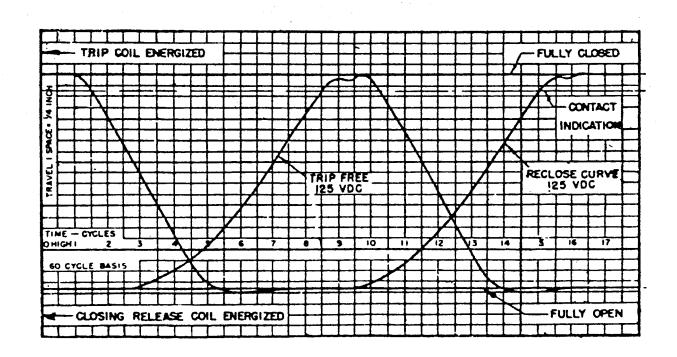


45. A full wave DC power supply uses a 24 V center tapped transformer and two diodes. Draw the circuit. If the output is filtered, what is the output voltage?

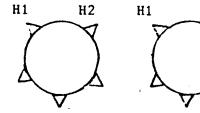
- 46. The voltage drop from the collector to emitter is 10 volts. What is the collector current when the Beta of the transistor is 100?
- 47. The primary of a transformer is 480 volts. The primary current is 10 amps and the secondary current is .6667 amps. There are 1,200 turns on the primary. What is the secondary voltage?
- 48. A generator-operating at 70 MW has a P.F. of 80%. How many M Vars must the generator change to increase the P.F. to 90%.
- 49. What should be the voltage rating of a standard megger used on control wire with a rating of 1,000 $\rm V$.
- 50. Transformer oil dielectric testing below volts must be filtered and brought up to at least volts.

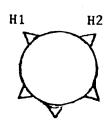
51. Give two reasons why the dielectric strength of insulating oil may test below the minimum acceptable value.

52.	The purpose of contact resistance measurements on PCBs is to determine								
53.	and the difference in contact resistance readings as compared between phases or poles should not exceed								
54.	Measure and record the following time intervals and travel from the graph below								
	1. Closing time 2. Opening time 3. Trip free time 4. Contact penetration								
	5. Stroke 6. Overtravel								

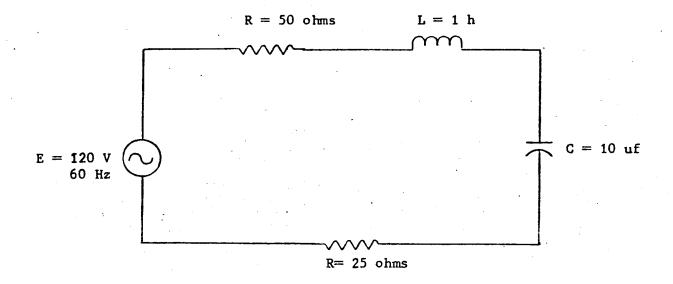


55. Vector and connect the following subtractive transformers, Delta-Delta, with the secondary 180 out of phase with the primary. Show power leg, hot legs and neutral.





H2



- 56. What is the total impedance of the above circuit?
- 57. Find the true power used by the above circuit.
- 58. Find the voltage drop across the inductor in the above circuit.
- 59. A three-phase 480 V motor is drawing 30 AMPS from the line. The P.F. is 72% and the efficiency is 68%. How much horse power does the motor develop?

60. Given - 12 KV distribution feeder with CTs as shown below

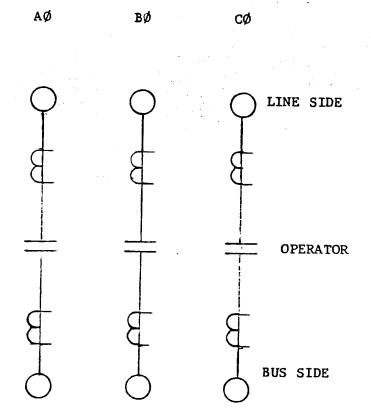
Label the poles numerically

Label the "spots" (polarity marks) of the bus and line CTs.

Connect the proper CTs to a set of phase overcurrents and a ground relay. Label phases on the relays.

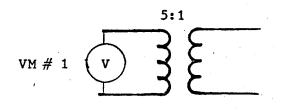
Label the wires connecting the CTs and relays per PGandE standard wire designations.

Make a diagram showing primary test equipment and connection for a ground ratio on A phase. Indicate with arrows the instantaneous relative current flow in the primary and secondary circuits.



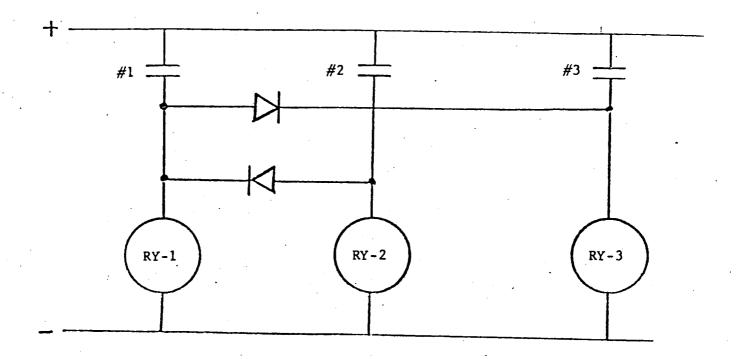
61. Can you parallel a Delta-Delta transformer with a Wye-Wye transformer? Explain your answer.

62. The transformer has a ratio of 5 to 1. Show the proper connections to test for polarity. Show the voltage obtained if the polarity is subtractive and voltmeter #1 reads 100 volts.





- 63. The handles on hand reset lockout relays are painted what color?
- 64. Transmission PCB bypass switch handles are painted what color?
- 65. Control switch "Slip and 0" contacts are both closed in which switch position?
 - a. Close
 - b. Trip
 - c. After trip
 - d. After close



66. Contact #1 is closed:

- a. RY-1, RY-2 and RY-3 pick up
- b. only RY-1 and RY-2 pick up
- c. only RY-1 and RY-3 pick up
- d. only RY-1 picks up

67. Contact #2 is closed

- a. RY-1, RY-2 and RY3 pick up
- b. only RY1 and RY2 pick up
- c. only RY2 picks up
- d. only RY2 and RY3 pick up

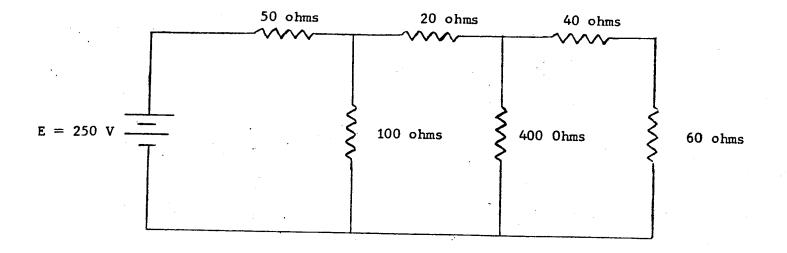
68. Contact #3 is closed

- a. only RY3 picks up
- b. RY1, RY2 and RY3 pick up
- c. only RY1 and RY3 pick up
- d. only RY2 and RY3 pick up

RATIO AND NUMBER OF SECONDARY TURNS BETWEEN TAPS STANDARD TYPES BR-B AND BR-C (*) BUSHING CURRENT TRANSFORMERS

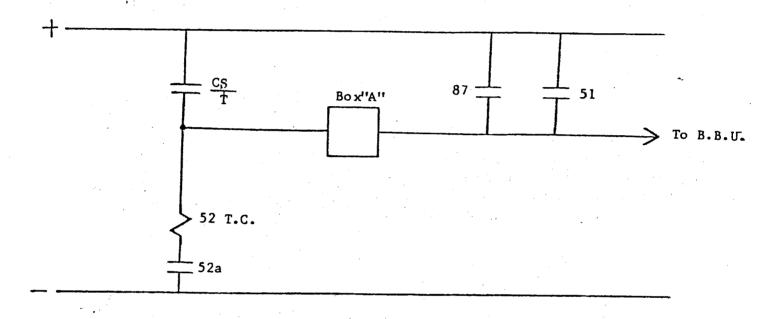
Nominal Ratio	600/ 120	5 Amps. Turns	1200/ 240	5 Amps. Turns	2000/ 400	5 Amps. Turns	3000/9 600	5 Amps. Turns		MILAT PLATE
Taps	Turns	Pri.* Amps.	Turns	Pri.* Amps.	Turns	Pri.* Amps.	Turns	Pri.* Amps.		MULTI RATIO
x ₂ -x ₃	10	50	20	100	160	800	300	1500	<u> </u>	N1 o
x ₁ -x ₂	20	100	40	200	80	400				0 0 X2 0 X3
x ₁ -x ₃	30	150	60	300	240	1200	6.+		5	74
x ₄ -x ₅	40	200	80	400	100	500			1.	V5
x ₃ -x ₄	50	250	100	500	60	300	+ -			
x ₂ -x ₄	60	300	120	600	220	1100	400	2000		W1
x ₁ -x ₄	80	400	160	800	300	1500	600	3000		O X2
x ₃ -x ₅	90	450	180	900	160	800				0 0 X3 0
x ₂ -x ₅	100	500	200	1000	320	1600			7	X4
x ₁ -x ₅	120	600	240	1200	400	2000				000 X5 0
	•	•					! !			000
			••							O O XI
								• • •		000 X2
			•							0 0 X3 0
									9	X4 0
										0 0 X5
							•			000

69. This CT is shown wired for a 800/5 ratio. Show changes to make this a 900/5 ratio.



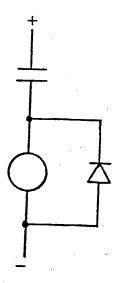
- 70. What is the current through the 60 ohm resistor?
- 71. What is the voltage drop across the 50 ohm resistor?
- 72. What is the total power used by this circuit?
- 73. A lead acid cell with a low charge will have a:
 - a. High specific gravity reading
 - b. Zero specific gravity reading
 - c. Low specific gravity reading
 - d. Normal specific gravity reading
- 74. Ohm's Law states that:
 - a. The resistance is directly proportional to the current and inversely proportional to the voltage.
 - b. With an increase in voltage, the current will decrease
 - c. The current is directly proportional to the voltage applied and inversely proportional to the resistance.
 - d. The current is inversely proportional to the square of the applied voltage

- 75. A transmission line operating at 230 KV has balanced ammeters reading 200 amperes. The VARMETER indicates zero vars. What should the WATTMETER indicate?
- 76. A power line has 5 ohms resistance and 10 ohms reactance. It is operating at 115 KV and 100 amperes. If the amperage is increased to 200 amperes, what is the line's power loss?



- 77. Correctly insert a tripping diode in box A.
- 78. If the minimum to "creep" is out of adjustment you must adjust:
 - a. the drag magent
 - b. the bias spring
 - c. the zero index
 - d. the tap
- 79. Which of the following would be adjusted in an overcurrent relay so it meets its curve?
 - a. The drag magnet
 - b. The bias spring
 - c. The zero index
 - d. None of the above

- 80. An overcurrent relay has taps of 0.5 1.0 2.0 3.0 4.0. In order to make a tap adjustment of 2.5 you would:
 - a. Put tap screws in the 0.5 and 2.0 positions
 - b. Put tap screw in the 2.0 position and adjust the bias spring
 - c. Put tap screw in the 3.0 position and adjust the magnet for maximum drag
 - d. None of the above
- 81. On a distribution overcurrent relay scheme, the 51 cut-out switch:
 - a. bypasses the currents around the relay
 - b. Opens the trip circuit to the relay
 - c. Prevents the primary side of the bank from tripping on distribution trouble
 - d. Removes the ground relay from the trip circuit



- 82. The purpose of the diode is to:
 - a. Desensitize the relay pick up
 - b. Seal in the relay
 - c. Prevent contact bounce
 - d. Attenuate the collapsing field of the coil
- 83. A capacitor in a DC circuit will:
 - a. Never allow current to pass through the capacitor
 - b. Allow current to pass when first energized
 - Rectify current to a safe value
 - d. None of the above
- 84. A capacitor when used in a DC power supply circuit will:
 - a. Raise the voltage to $\sqrt{2}$ of the applied AC
 - Prevent third harmonics
 - c. Utilize third harmonics to raise the voltage to the $\sqrt{3}$ of the applied AC
 - d. Rectify the AC

85. Grounding a DC control circuit at a switchboard at a PCB: Is acceptable because current is limited by the ground detector lights b. Is not acceptable as the station battery polarity may be reversed Is not acceptable due to possible false tripping Is acceptable only to test alarms in the station 86. Current transformer secondary circuits: May be opened if the circuit is at full load May be opened if the circuit is at minimum load May be opened if the circuit is energized and not carrying load May be opened only if the circuit is cleared A voltage detector shall never be used on busses of equipment normally energized above 15 KV, phase to ground. What is the line-to-line voltage of this limit? A single phase transformer has a nameplate rating of 34642/33775/32910/ 32044/31178 to 7200 volts. 478 volts is applied to the primary winding. The secondary needs 99.5 V. Volt meter is 1% accurate. What tap is the transformer on? 89. Minimum voltage to close a CB should be % or less of nameplate Minimum voltage to trip a CB should be _____% or less of nameplate 90. CB lock out switches are set at no more than (starting from a full storage tank pressure): 3 close-open operations 4 close-open operations 5 close-open operations c. 6 close-open operations 92. CB air compressor cut-in settings should operate after the: 1st close-open operation 2nd close-open operation 3rd close-open operation c. 4th close-open operation


CB air low alarm switches are set to operate after the:

1st close-open operation 2nd close-open operation

3rd close-open operation 4th close-open operation

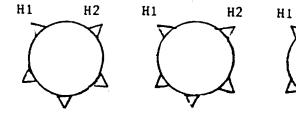
b. c.

94.	A 3 phase tr coil ratio primary line	T2 4 CO T	- The prim	arv volta	σe is 48	ing load. 30 volts.	The trans Calculate	former the
				•				
	.					•		
	6					•		
					•			
			•				i i	
	•	•						
				•				
95.	The base of a	right to	riangle is o	one half t	the alti	tude. The	hypotensue	: is
						* •		
		8						
			•					
96	If you don't a transformer	have a TT ?	R, what can	be used	to check	the turns	s ratio of	
97.	When testing a out.	an au _X ili	ary bus wit	h a CB, tì	ne	mus	t be cut	
98.	What must you	do befor	e you bypass	s a regula	itor?			



99. The test voltage is 120 volts. What should the ammeter read?

100. Vector and connect the following subtractive transformers, Wye-Delta, with the secondary lagging the primary by 30°. Show the power leg, hot legs and neutral.



H2